AI Shaw

News Apps Developer ProPublica (a) A L

What is a news application?

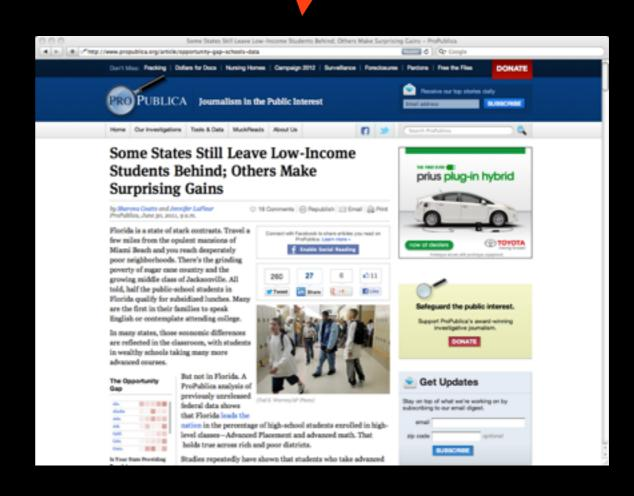
Telling a story in software instead of words and pictures

Readers become Users

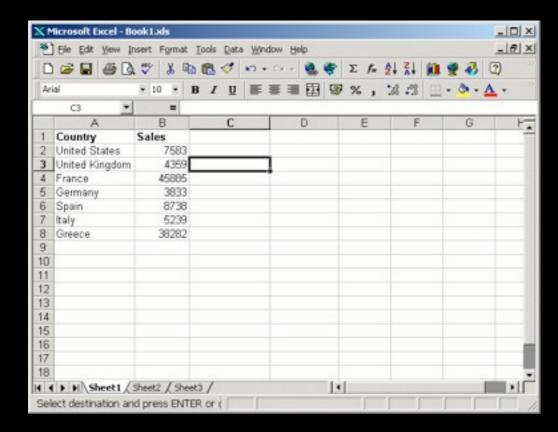
How did we get here?

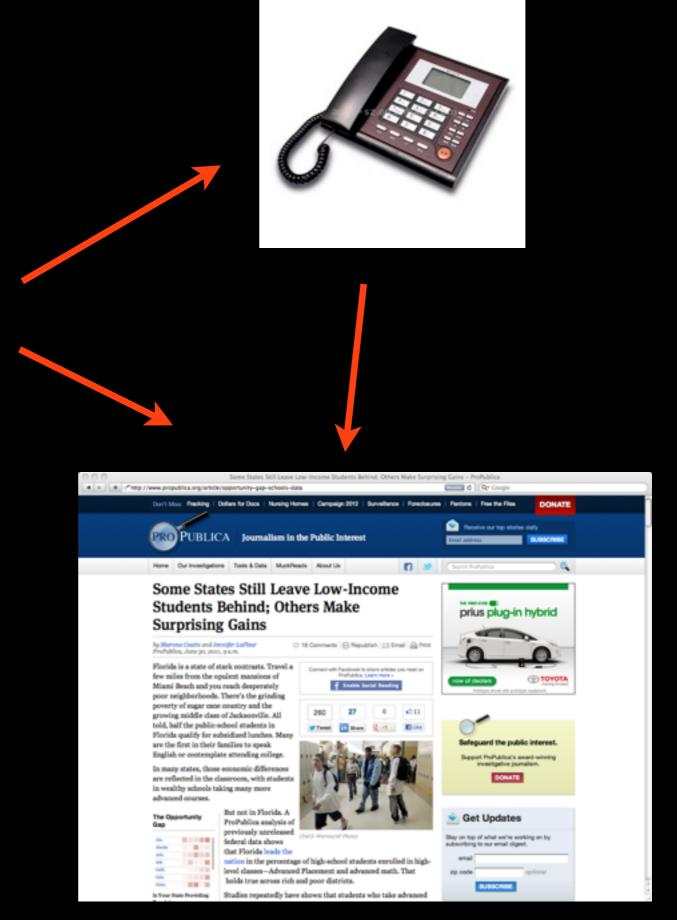
In the beginning



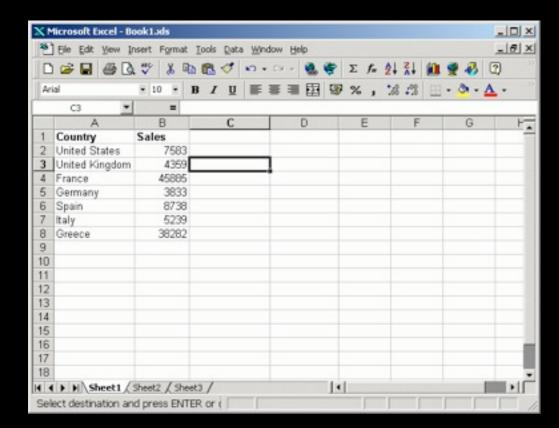


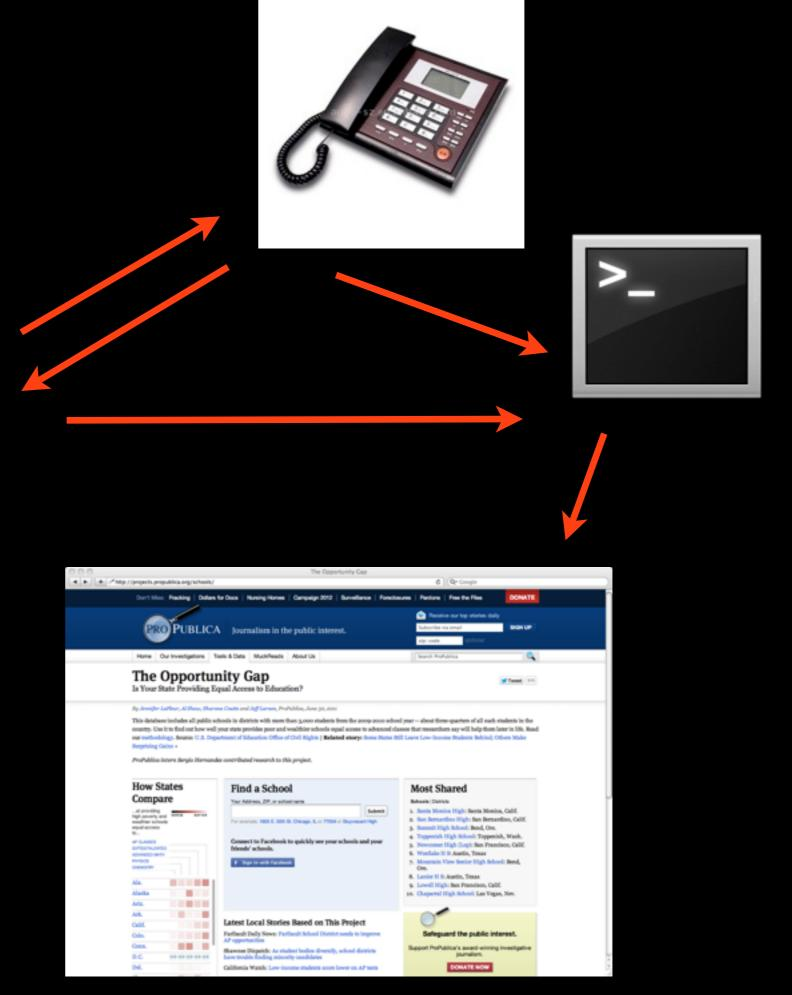
CAR





News Apps





Following the web



The New York Times

newyork.boston.com

"All the News That's Fit to Print"

Thursday, November 21, 1996

SECTIONS


- Front Page
 Cyber Times
- Politics
 Business
- Editorials/Letters
 Op-Ed
- · Arts & Leisure · Travel
- Real Estate
 Job Market
- Diversions
 Web Specials

NEWS BY CATEGORY

CLASSIFIEDS | FORUMS

SERVICES | SEARCH

TABLE OF CONTENTS



Norman Gives Clinton Some Tips

LATE NEWS UPDATE

700,000 Additional Refugees Reported Seen Inside Zaire

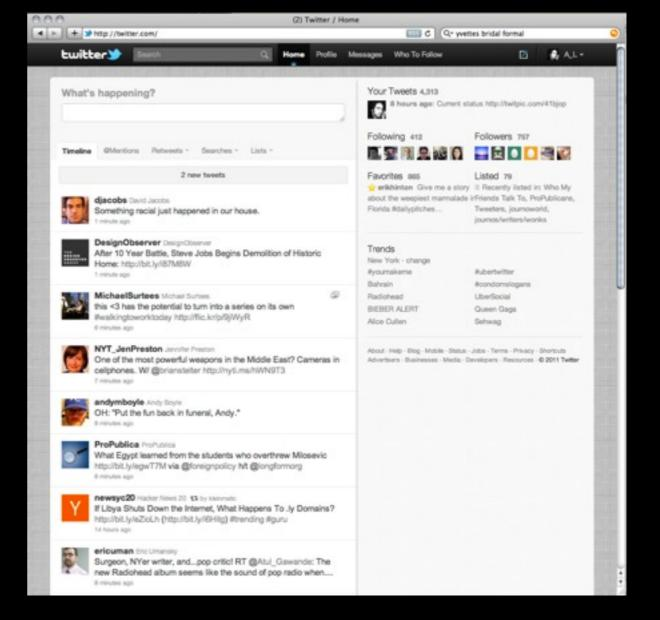
IN CYBERTIMES

Wired Truckers: Big Rigs Roll Into Cyberspace

Help Center | Low Grap

PLEASE OPEN YOUR WINDOW TO THE WIDTH OF THIS LINE OF TEXT.





Web page

Web app


















tagalag!


































































Jobazaar.com











































Why?

Why?



django





Wait, people are actually talking about facto.me? We're getting dangerously close to `rails generate new_hotness`



10:23 AM - 3 Jan 11 via Tweetie for Mac · Embed this Tweet

Reply to @A_L

This is a good thing for deadlines.



Each Vote Counts Vote Jim Himes for Congress Tuesday, Nov. 2nd www.himesforcongress.com

RightNetwork Movies Entertainment with the "Right" POV. All That's Right With the World. www.rightnetwork.com

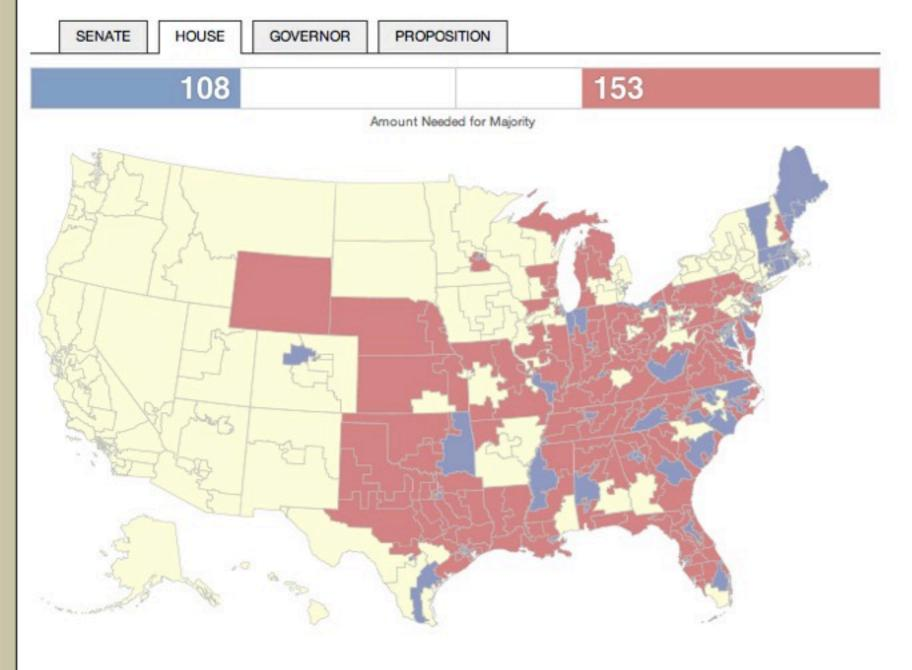
2010 Election Results Watch live election results as they roll in on Townhall.com Townhall.com/Election-Center

Ads by Google

About RSS

Search

Progressive Sen. Russ Feingold Falls In Wisconsin



ELECTION SCOREBOARD

CO » U.S. SENATE ∞

619 / 3,246 PRECINCTS REPORTING

Michael Bennet	Dem	51.63% 406,191 votes
Ken Buck	GOP	46.23% 363,731 votes
Bob Kinsey	Grn	2.13% 16,789 votes

FL * GOVERNOR ∞

5,480 / 6,881 PRECINCTS REPORTING

Rick Scott	GOP	50.70%
		2,312,424 votes
Alex Sink	Dem	46.88%
		2,138,365 votes
Peter Allen	Inp	2.42%
		110,200 votes

WI * U.S. SENATE * 2010 ∞

1,552 / 3,609 PRECINCTS REPORTING

Ron	Joh	nsor
-----	-----	------

GOP

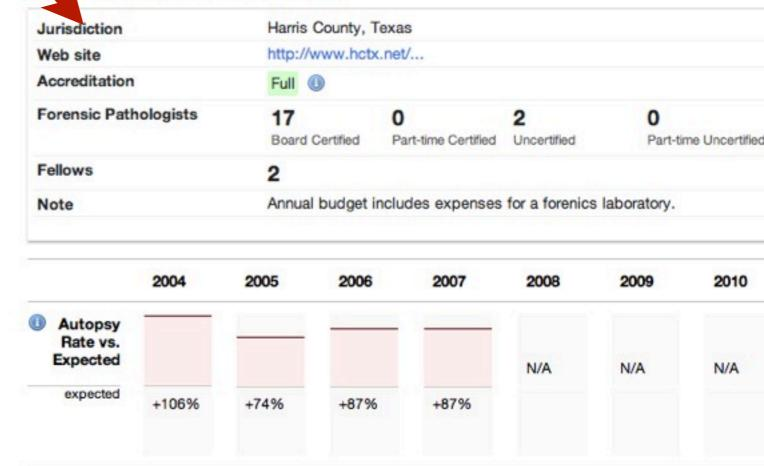
54.28%

470,283 votes

And with the CAR guys

Form	nula: Harris County									
	A		С	D		F	G	н	1	
1	Harris County	48201	DONE							
2	ANNUAL STATS	2004		2006	2007	2008	2009	2010		
3	Autopsy Numbers (TOTAL)	4168		4079	4474	4233	4200	4010		
4	Autopsy Numbers for Contract Cases	78	8 21	27	25	30	29	41		
5	Number of Forensic Pathologists Working in Office - CALENDAR	N/A	N/A	12	14	16	16	19		/31
6	Annual Budget (Calendar Year)									
7	Annual Budget (Fiscal Year)	\$10,958,716.00	0 \$11,644,856.00	\$14,596,471.00	\$17,879,646.00	\$19,632,000.00	\$22,194,668.00		crime laboratory, in addition to the death investigation aspects of the	Vall St. TBI Gas Drilling Gitmo Loan Mods
8	Number of PART-TIME/PROVISIONAL Forensic Pathologists Working in Office		0	0	0	0	0	0		sm in the public interest
9						250				siii iii tile public interest
10	CURRENT STATS	A R					14.17			
	Number of Board Certified Forensic Pathologists	17	7							
12	Number of PART-TIME/PROVISIONAL Certified Forensic Pathologists		ò							porting Network Blog About Us
13	Number of Uncertified Forensic Pathologists	7	eligible to sit for 2 board examination							
14	Number of PART-TIME/PROVISIONAL Uncertified Forensic Pathologists		0							
15	Number of Fellows	2	2							
16										
17	Population	3670543	3 3732321	3855798	3909239	3980602	4070989			
18	Accreditation	Full Accreditation			100007					the state of the s
19	Website	http://www.hctx.net/	<u>J</u>							Institute of Forensic Sciences

Harris County (Texas) Institute of Forensic Sciences



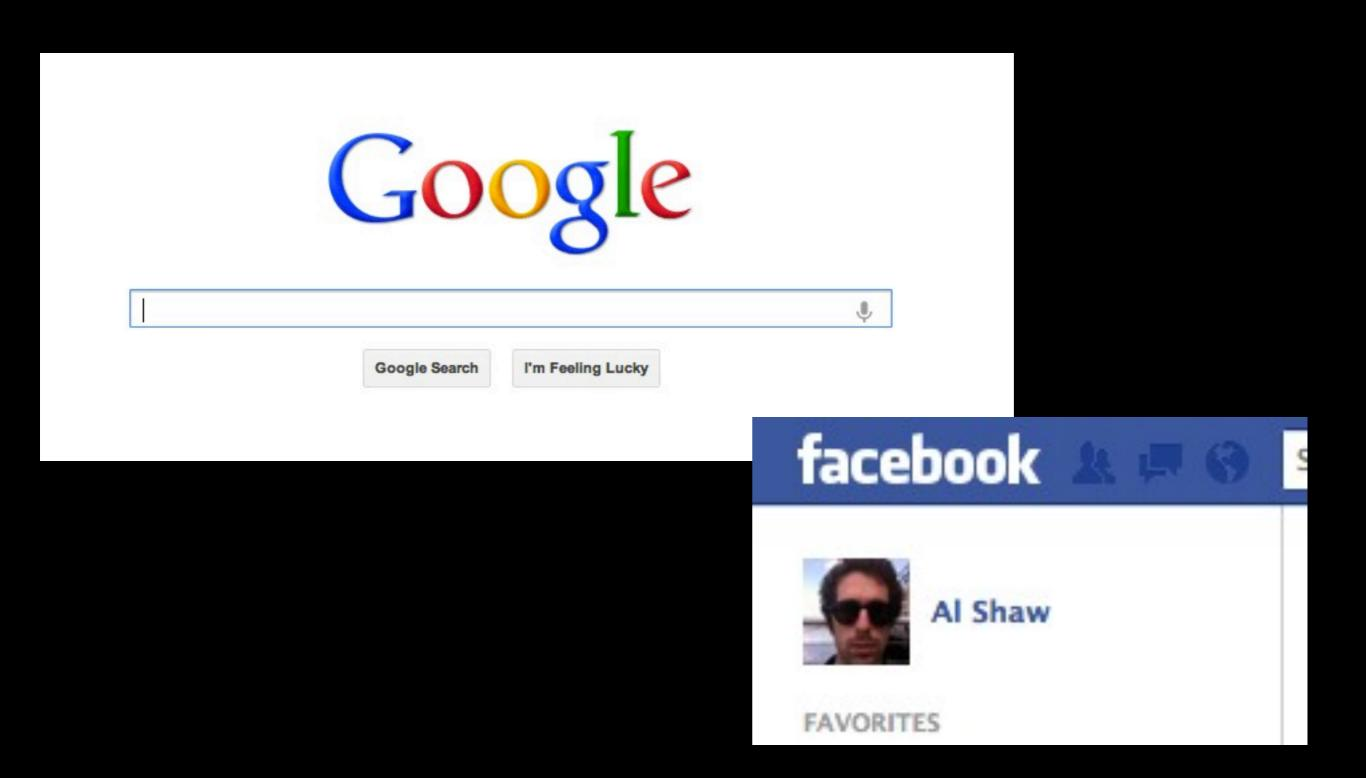




News page

News app

Readers have become Users



Readers expect to be Users





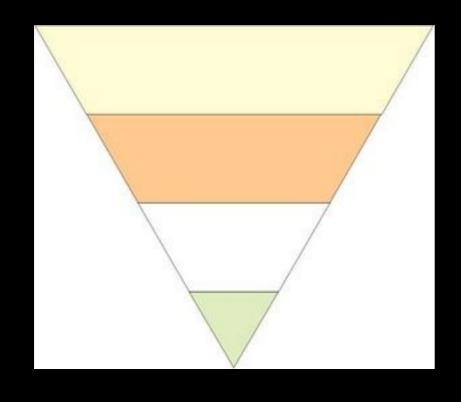
Readers expect to be Users




{ We call these 'do-something' boxes }



Anatomy

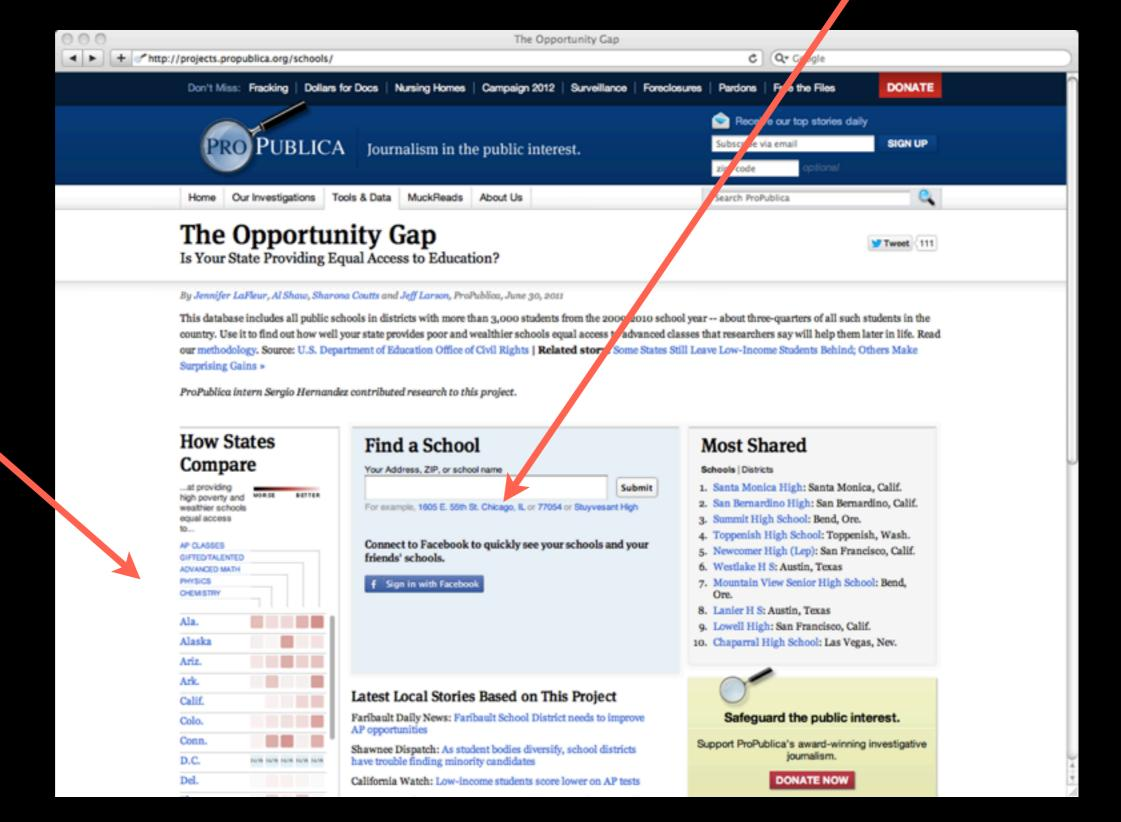




Anatomy

Lede

Near



Far

Apps generate stories

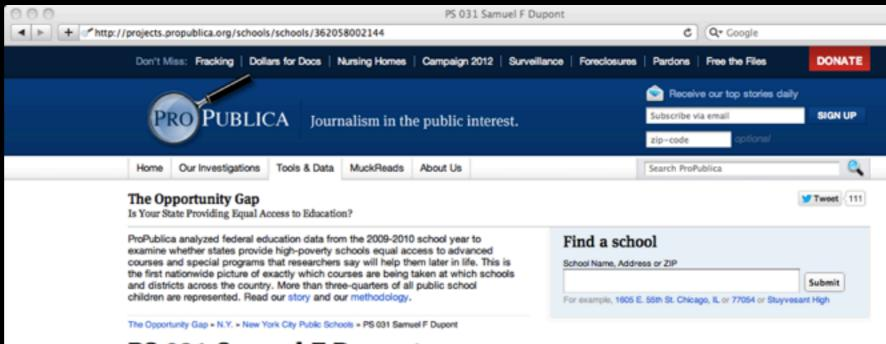
Compare

You can compare this school to other schools in N.Y. that are in districts with 3,000 students or more. Select one of comparisons below, or search for any school to get started.

to nearby schools

to low and high poverty schools

or to another New York school



PS 031 Samuel F Dupont

What's the story behind this

75 MESEROLE AVENUE BROOKLYN N.Y., 11222 | Grades PreK-5 Districts with 3,000 or more students | Why is there no outcome data? Students Total Teachers Inexp. Teachers Compare 530 46 15% This School You can compare this school to other schools in N.Y. that are in districts with 958,765 83,265 District 3,000 students or more. Select one of 2,066,110 171,244 comparisons below, or search for any school to get started. Percentage of relevant students who... State Average District Average to nearby schools 75% to low and high poverty schools Free/Reduced Price Lunch or to another New York school 0% % Am Indian Share 10% % Asian Connect to Facebook to share your comparisons and comments with us and 5% % Black your friends. f Sign in with Facebook 47% % Hispanic Use this hashtag to share your insights on 37% % White Twitter: #myschoolyourschool

Apps generate stories

High School For

60%

Inexp. Teachers

Percentage of relevant students who...

Get Free/Reduced Price Lunch

Take at Least One AP Course

Take Advanced Math

Teaching ...

2780 RESEVOIR AVE

BRONX, N.Y.

480

99%

11%

15%

1 shares

Compare Schools back to Automotive High School

Districts with 3,000 or more students | Why is there no outcome data? New York City Public Schools 1 shares **Automotive High Gramercy Arts** School High School 50 BEDFORD AVENUE 40 IRVING PLACE NEW YORK, N.Y. BROOKLYN, N.Y. 20% 975 390 48% N/A AP Courses Inexp. Teachers AP Courses Students Inexp. Teachers AP Courses Percentage of relevant students who... Percentage of relevant students who... Get Free/Reduced Price Lunch Get Free/Reduced Price Lunch 0% 70% Take at Least One AP Course Take at Least One AP Course 6% N/A Take Advanced Math Take Advanced Math 5% 24%

Compare You can compare this school to other schools in N.Y. that are in districts with 3,000 students or more. Select one of comparisons below, or search for any

school to get started.

to nearby schools

to low and high poverty schools

or to another New York school

Sort

by...

Students

% Inexp. Teachers

AP Courses Offered

% Free/Reduced Price Lunch

% AP Enrollment

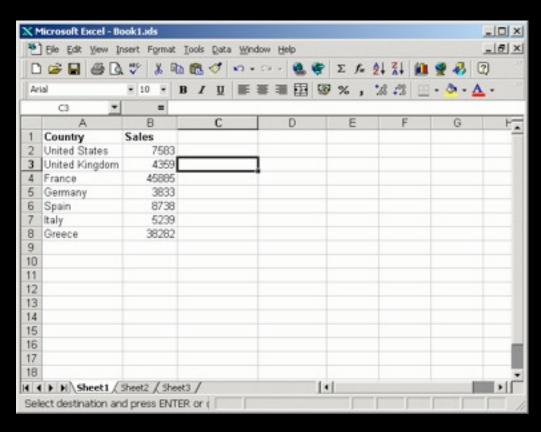
% Advanced Math Enrollment

% Gifted/Talented

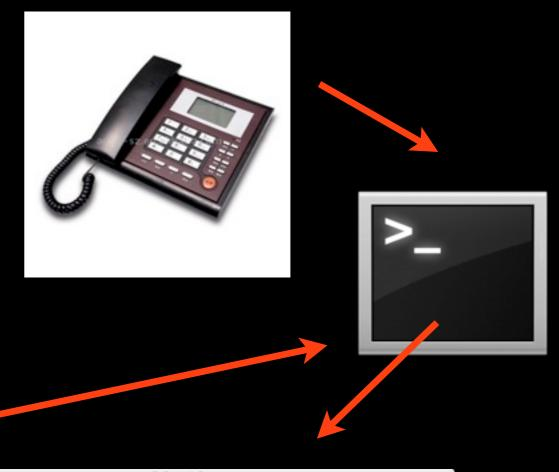
Share

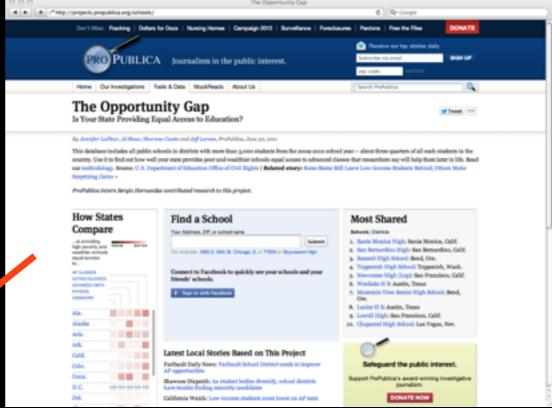
Connect to Facebook to share your

News Apps









Prop 19 Polls: Look at the Trends

By: Michael Whitney Thursday October 21, 2010 8:59 am

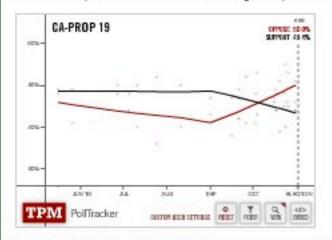


A new poll from California's PPIC has Prop 19 down, 49% to 44%. Our Jon Walker analyzed the results this morning, suggesting that the wild swing from PPIC's last poll is suspect.

The previous PPIC poll, from September, was the best poll to date for Prop 19, reporting it ahead 52-41, yet this most recent poll is one of the worst. Given how little change there has been in SurveyUSA polling, I find it hard to believe there really was a 16-point change in only a few weeks. Much of the decline in support found by the poll was among independents (from 65 percent to 40 percent) and Hispanics (from 63 percent to 40 percent).

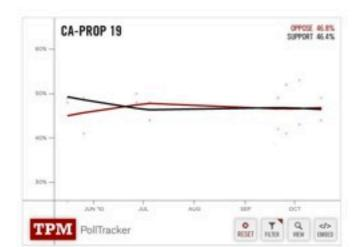
It's easy to get caught up in poll after poll as the newest snapshot, so it's always important to look at the trends from all the polling on the topic. No matter what, though, the bottom line is: turnout, turnout, turnout. But let's take a closer look at what's happening.

Just Say Now has been working with Talking Points Memo to document Prop 19 polls since the beginning of the summer. TPM's Poll Tracker shows the helpful context for understanding the up and down of pot polls.



It's clear the race is tightening, with Yes on 19 responses dropping slightly, while undecided voters falling towards voting "no" - none of which is surprising. A closer look at the polling, thanks to TPM's excellent widget, reveals the gap first identified by Just Say Now's Jon Walker that shows a difference in responses between telephone and automatic polling when it comes to marijuana, particularly with African American voters being less likely to tell a live person they support legalization.

Live telephone responses show the race neck-and-neck:





JUST SAY NOW

JOIN OUR CAMPAIGN to legalize marijuana

Email: Zip:





DONATE TO JUST SAY NOW

We're working hard to legalize marijuana in 2012. Can you chip in \$4.20 to help us legalize marijuana?

DONATE

NEW ONLINE STORE



JUST SAY NOW STORE



SUBSCRIBE



Follow Just Say Now on Twitter



Subscribe to Just Say Now

RSS Feed

» More Firedoglake feeds

RECENT POSTS

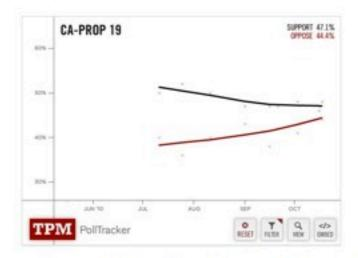
Thanks to Gov. Malloy, Connecticut Could Become Latest State to Decriminalize Marijuana

No Buyer's Remorse: Michigan Still Overwhelmingly Supports Medical Marijuana Initiative

In NYC 86% of Low-Level Marijuana Arrests are Black or Latino

Loss of US Flower Industry One of

While auto polling shows Prop 19 clearly ahead, with no votes closing in:



What's all this mean? It's all about turnout. The more people we can get to the polls, the more young people who turn out to vote for Prop 19 who aren't being counted by pollsters, the better chance we have to pull off victory for Prop 19.

UPDATE: Tom Angell, spokesperson for Yes on 19, agrees that it's going to come down to turnout. From the LA Times:

Tom Angell, a spokesman for Yes on 19, said the poll indicates that the race is close. "We'll be doing everything we can to get our message out, including working with a team of hundreds of committed volunteers who are spending their free time calling undecided voters," he said. "I don't think the other side can match that."

Just Say Now is right there with them - we've already made more then 7,000 calls to voters for Prop 19, and will make thousands more in these final two weeks. You can help: start calling voters for Prop 19 right now.

Join Our Campaign for Prop 19:



TAGS: MARIJUANA, MARIJUANA LEGALIZATION, PROP 19, PROPOSITION 19, 2010 ELECTION, CALIFORNIA, MARIJUANA POLLING, TALKING POINTS MEMO

15 Responses to "Prop 19 Polls: Look at the Trends"

Majority of Americans Support Regulating and Taxing Marijuana Like Alcohol









My Doctor Took Money from a Drug Company, and Then Prescribed Me Their Drugs

O Digg #

By Foster Kamer, Tue., Oct. 19 2010 @ 6:30PM Comments (3) Categories: Big Phrama, Drugs, Featured, Foster Kamer, Health Care, Important Things, Media, The War on Drugs

f Share Like 124 D Submit Welf, this is fun. Pulitzer Prize-winning nonprofit news organization ProPublica recently compiled an awesome database of very compelling information. And as it turns

out, I went through it, and consequently, have a funny story

about it! Recently, some judges ordered that the once-confidential amounts of money doctors take from prescription drug

companies be released as the result of legal settlements. ProPublica made a database of these numbers, in a series

called Dollars for Docs. And boy, is it neat to see what your doctors make from these companies! Especially when you find out that one of them prescribed you drugs that you didn't really care for, from a company they've been paid by.

Like I just did.

No doubt, there are plenty of well-written words out there -- including ProPublica's -- about how some doctors are basically whores for drug companies, and turn themselves into very effective middle men between yourself and your drug-maker. And it's something most of us probably assume to be a sad truth of the American Medical Industry. But what about when you experience it?

It's crazy! Especially considering that when some people sell drugs, like Marijuana -- which is nearly legal in some places (and completely out-of-reach as a profit source by the prescription drug industry, everywhere) -- they are called "drug dealers" and thrown in jail.

But when doctors do this with the drugs hoisted on them by massive corporations who also kick them some cash along the way, they are told they are upholding an ethical standard and given an office on the Upper East Side. I've always kind of thought a certain doctor I've visited is, shall we say, unnervingly pallid. Also, sometimes, a dick. So I looked him up in this database!

And oh, there he is! Click to Enlarge:



In the parlance of The Internet, "O RLY?"

1 | 2 | Next Page >>

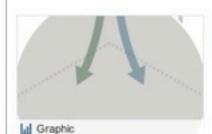
Sometimes stories generate apps which generate more stories

Fine Line Between 'Super PACs' and Campaigns

By MIKE McINTIRE and MICHAEL LUO
Published: February 25, 2012 ☐ 178 Comments

When <u>Mitt Romney</u>'s presidential campaign needs advice on direct mail strategies for reaching voters, it looks to <u>TargetPoint Consulting</u>. And when the independent "super PAC" supporting him needs voter research, it, too, goes to TargetPoint.

Multimedia



66 Canal Center Plaza, Suite 555



The Republican Presidential Field

Related

Prolonged Race Forces Romney Campaign to Recalibrate (February 26, 2012)

Santorum Vows to Wage a Long, Fierce Battle (February 26, 2012) Sharing a consultant would seem to be an embodiment of coordination between a candidate and an independent group, something prohibited under federal law. But TargetPoint is just one of a handful of interconnected firms in the same office suite in Alexandria, Va., working for either the Romney campaign or the super PAC Restore Our Future.



Elsewhere in the same suite is WWP Strategies, whose cofounder is married to TargetPoint's chief executive and works for the Romney campaign. Across the conference room is the Black Rock Group, whose co-founder — a top Romney campaign official in 2008 — now helps run both Restore Our Future and American Crossroads, another independent group that spoke up in defense of Mr. Romney's candidacy in January. Finally, there is Crossroads Media, a media placement firm that works for American Crossroads and other Republican groups.

The overlapping roles and relationships of the consultants in Suite 555 at 66 Canal Center Plaza offer a case study in the fluidity and ineffectual enforcement of rules intended to prevent candidates from coordinating their activities



A Tangled Web: Who's Making Money From All This Campaign Spending?

by Al Shaw, Kim Barker and Justin Elliott, ProPublica, March 21, 2:41 p.m.







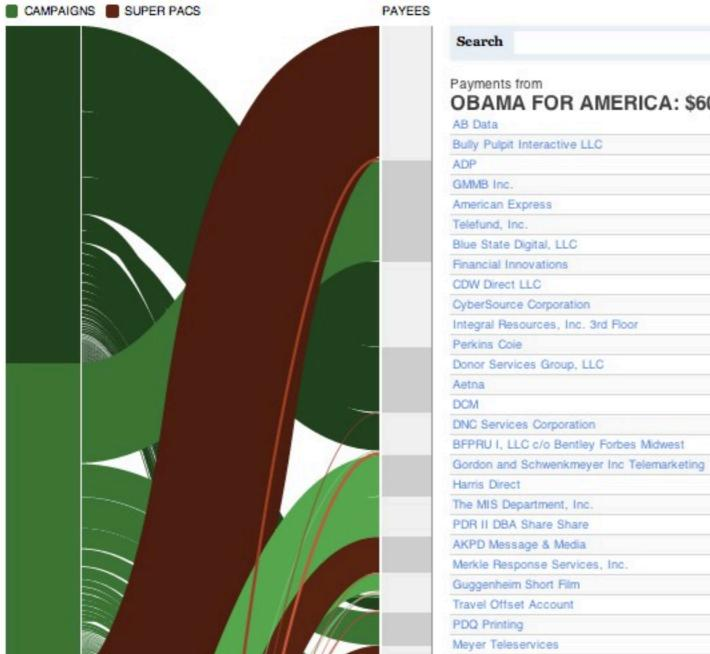


Many have been detailing the vast sums being raised by the presidential candidates and the super PACs supporting them. But where are all those millions being spent? Among other things, the answers can provide hints on potential improper coordination between campaigns and super PACs. Here are the 200 biggest recipients of spending by the major campaigns and most of the major super PACs. | Related story: Campaign Spending Shows Political Ties, Self-Dealing »

How to use: Click on each spender on the left to see where its money flows and click on each recipient on the right to see where the money ends up.

For technical details, see our nerd blog post. If you find something interesting or incorrect in this graphic, please let us know.

Sources: FEC, The New York Times Campaign Finance API.



Payments from OBAMA FOR AMERICA: \$60,814	484
AB Data	\$16,009,079
Bully Pulpit Interactive LLC	\$12,270,038
ADP	\$6,959,537
GMMB Inc.	\$3,114,150
American Express	\$2,323,492
Telefund, Inc.	\$1,997,102
Blue State Digital, LLC	\$1,946,483
Financial Innovations	\$1,783,357
CDW Direct LLC	\$1,633,255
CyberSource Corporation	\$1,591,745
Integral Resources, Inc. 3rd Floor	\$1,377,906
Perkins Cole	\$1,258,917
Donor Services Group, LLC	\$843,293
Aetna	\$800,088
DOM	\$729,988
DNC Services Corporation	\$626,983
BFPRU I, LLC c/o Bentley Forbes Midwest	\$529,677
Gordon and Schwenkmeyer Inc Telemarketing	\$488,817
Harris Direct	\$465,671
The MIS Department, Inc.	\$419,192
PDR II DBA Share Share	\$377,222
AKPD Message & Media	\$359,710
Merkle Response Services, Inc.	\$345,792
Guggenheim Short Film	\$344,993
Travel Offset Account	\$229,457
PDQ Printing	\$220,917
Meyer Teleservices	\$217,543




How do I start?



django







Program in anger - DHH

How do I learn to program?

David Sep 22 2010



82 comments Latest by Ben Joven

It took me some twenty-plus years to really learn how to program. It wasn't for a lack of trying either, it was just that I was trying the wrong way. I tried to learn to program by following tutorials that created programs I didn't have the slightest interest in keeping. I was trying to learn for the sake of learning.

Now I'm sure that works for some people. Intellectually curious for the sake of it. I envy you. But that's not how it worked for me and I know that's not how it works for a lot of other people.

What made it click for me was programming in anger. Programming because I needed to. Programming because I gave a damn about what I was writing and I wanted it done sooner rather than later.

That's how I learned to program Ruby. By making it my mission to write Basecamp in it. When you're learning on a mission, the order of things come really naturally. So what exactly do I have to do to get this messages section working in Ruby? Oh, I'll need to do a loop here. Oh, I'll need to get something from the database there.

Before you know it, you're half-way done with your idea and you've accidentally learned how to do it too.

In short, you start with little bit of something real and make it tick. Then you make it tock.

ADS VIA THE DECK



The Steno from Field Notes with a handy Hobo Symbol Quick Reference guide & more.



126K readers
BY FEEDBURNER

FILTER POSTS BY TOPIC

Business

Design

Programming


Support

Sysadmin

Writing

The best of Signal vs. Noise

See all posts



Follow us on Equipment

Thank you.

propublica.org/tools

